


ISSN: 2230-9926

Available online at http://www.journalijdr.com



International Journal of Development Research Vol. 09, Issue, 03, pp.26414-26417, March, 2019



ORIGINAL RESEARCH ARTICLE

OPEN ACCESS

PHYSICAL ACTIVITY LEVEL AND NUTRITIONAL STATUS IN BRAZILIAN UNIVERSITY STUDENTS

*1Raphael Henrique de Oliveira Araújo, ²Roberto Jerônimo dos Santos Silva, ¹Josiene Oliveira Couto, ¹Ellen Caroline Mendes da Silva, ¹Antônio Evaldo dos Santos and ³André Ricardo da Luz Almeida

¹Postgraduate Program in Physical Education of Federal University of Sergipe – UFS, São Cristóvão, Brazil ²Physical Education Department/Federal University of Sergipe – UFS, São Cristóvão, Brazil ³Department of Physical Education, Faculdade Nobre – FAN, Feira de Santana, Brazil

ARTICLE INFO

Article History:

Received 24th December, 2018 Received in revised form 28th January, 2019 Accepted 26th February, 2019 Published online 31st March, 2019

Key Words:

Physical Activity, Students, Body Mass Index.

ABSTRACT

Objective: The purpose of this study was comparing the physical activity level (PAL) and nutritional status between freshmen and seniors students from Physical Education Course of a university in the State of Bahia, Brazil. Materials and Methods: The sample was selected for convenience, being 41 students (53% male) with a mean age of 22.31 (4.20) years. The subjects were divided into 4 groups, according to gender and course stage: Male Freshmen Group (MG1) and Male Veterans Group (MG8); Female Freshmen Group (FG1) and Female Veterans Group (FG8). The IPAQ short version was used to measuring the PAL. The nutritional status was estimated using the Body Mass Index (BMI). The continuous variables were compared with the independent student t-test, as well as the ordinations with the U-test. The level of significance was p < 0.05. **Results**: The PAL values were statistically different between the MG1 and MG8 groups, where MG1 was classified with a higher PAL (U = 21.00, p = 0.01). The same did not occur between the FG1 and FG8 groups. There was a statistically significant difference between the BMI means of MG1 and MG8 (\hat{t} (19) -2,34, p = 0.03), favorable to MG1. For the FG1 and FG8 groups, the statistically significant difference was not found between the BMI means (t (18) -0.91, p = 3.87). Conclusions: It was concluded male students had better results in PAL and BMI. For females, there were no changes in the level of physical activity and body mass index, according to the moment of the course.

Copyright © 2019, Raphael Henrique de Oliveira Araújo et al. This is an open access article distributed under the Creative Commons Attribution License, which permits unrestricted use, distribution, and reproduction in any medium, provided the original work is properly cited.

Citation: Raphael Henrique de Oliveira Araújo, Roberto Jerônimo dos Santos Silva, Josiene Oliveira Couto et al., 2019. "Physical activity level and nutritional status in Brazilian University students", *International Journal of Development Research*, 09, (03), 26414-26417.

INTRODUCTION

The increased working hours, the difficult systematization of studies and the lack of company can be barriers to an adequate behavior regarding the regular practice of physical exercise and the good nutrition in university students (Nascimento, Alves, and Souza 2017), factors that can aid in the process of etiology of the obesity and low physical activity level (PAL)(Pinheiro, Freitas, and Corso 2004; Wanderley and Ferreira 2010) situations that are directly related to increased cardiovascular risk (Carlucci *et al.*, 2013).In this sense, VIGITEL shows that in Brazil, between 2006 and 2016, there was an approximate increase in the frequency of overweight adults, in the order of 1.21% per year, whereas, considering obesity, the occurrence was 0.73% per year (IBGE, 2017).

*Corresponding Author: Raphael Henrique de Oliveira Araújo, Postgraduate Program in Physical Education of Federal University of Sergipe – UFS, São Cristóvão, Brazil.

Regarding the frequency of physical inactivity for Brazilian adults, it is indicated that the increase was from 41.1% in 2002 to 54.4% in 2012 (Hallal et al. 2014). In view of the different groups in which this problem has been studied, it is possible to highlight studies aimed at identifying the prevalence of overweight and low PAL among university students (Carvalho et al. 2015; Cruz et al. 2015; Pires et al. 2013), mainly due to the observed nutritional changes and decreased levels of physical activity in several groups (Katzmarzyk and Mason 2009). Another point to be observed refers to the variation of body mass and relative adiposity in university students throughout the academic semesters, observed from the nutritional status, being verified changes in these variables during the graduation period (Fedewa et al., 2014). Likewise, although the recommendations indicate that the subject should remain active as a form of health promotion and disease prevention (De Onis et al., 2007; World Health Organization 2010), the prevalence of low PAL in university students seems

to vary between studies (Cruz et al., 2015; Mendes et al., 2016; Petribu, Cabral, and Arruda 2009), suggesting to present alterations throughout the graduation period (Jung, Bray, and Ginis 2008). Thus, considering the information presented, it is important to identify the behavior of the university student regarding nutritional status and PAL, as well as possible differences between the first and last semesters, favoring actions in which these variables can be considered. In this sense, the objective of this study was to compare the PAL and the prevalence of nutritional status in freshmen and seniors students of Physical Education Course from a the Public University of the State of Bahia, Brazil.

MATERIALS AND METHODS

It is a cross-sectional study conducted between June and August 2017, with a sample selected for convenience, of which 41 students (53% male, mean 22.32 years and range of 18-35 years), enrolled in the first and last semester of the Physical Education Course. The individuals were divided into four groups: Male Freshmen Group (n = 9) (MG1) and Male Senior Group (n = 12) (MG8); Female Freshmen Group (n = 12) 10) (FG1) and Female Senior Group (n = 10) (FG8). The following inclusion criteria were considered: students duly enrolled in the first and last semester of the undergraduate Physical Education Course. Exclusion criteria were considered individuals with some physical limitation that could impede the performance of the anthropometric tests. The present study was approved by the Research Ethics Committee of Faculdade Nobre (CAAE: 68975317.6.0000.5654). All the volunteers signed the informed consent form, as directed by Resolution 466/12 of the Ministry of Health. The PAL assessment was performed based on the evaluation of the results of the of the International Physical application Questionnaire (IPAQ), short version, validated in Brazil in 2001 (Matsudo et al., 2001). The application of the IPAQ followed the recommendations contained in the validation study of the instrument (Matsudo et al., 2001), where the score of each individual has used the sum of the number of days and minutes or hours of physical activity practice reported per week. For this, the recommendations of the IPAQ were used, where the individuals were classified as: "Sedentary", "Insufficiently active B"; "Insufficiently active A", "Active"; "Very active" (Matsudo et al., 2001). To measure body mass, an anthropometric scale with a 100g scale was used (Alvarez and Pavan, 2011). To determine the height, a tape measure (wall-mounted) with a scale of 1mm was used. The volunteers were advised to be barefoot, in an orthostatic position, looking forward with their head positioned from the alignment of the Frankfurt plane, as standardized by Alvarez and Pavan (2011). The results of measures of body mass and height were used to estimate the Body Mass Index (BMI) (Alvarez and Pavan, 2011). The classification of BMI was done according to WHO recommendations (World Health Organization 2000). The normality of the data was verified through the Shapiro-Wilk test. Therefore, to compare the means of the variables we used the t-student independent test, while the U Mann-Whitney test was used to compare the ordaining data (Thomas, Nelson, and Silverman 2009). The confidence interval adopted was 95%, and a significance level of 5%. Statistical analysis was performed with the SPSS, version 22.0.

RESULTS

This study included 41 subjects, being 19 "entering" and 22 "graduating". The characteristics of the sample can be seen in

Table 1.Groups MG1 and MG8 presented a prevalence of 11% and 67% of overweight, respectively. When comparing the means of BMI between these groups, a statistically significant difference was found (t (19) -2,34, p = 0,03). In the FG1 and GF8 groups, no overweight was found, nor was there a statistically significant difference between the means of BMI (t (18) -0.91, p = 3.87). Regarding the physical active level of MG1 and MG8, the U test revealed that there was a statistically significant difference (U = 21.00; p = 0.01), with MG1 being more active than MG8. In MG1, 67% of the individuals were classified as "Very Active" and 33% as "Active". While in MG8, 17% of the subjects were classified as "Very Active", 50% as "Active", 8% as "Insufficiently Active-A" and 25% as "Insufficient Active-B". (Figure 1A). Among the physical activity level of the FG1 and FG8 groups, no statistically significant difference was found (U = 38.00, p = 0.30). In GF1, 10% of the individuals were classified as "Very Active", 60% (6/10) "Active", 10% "Insufficiently Active-A", 10% "Insufficiently Active-B" and 10% "Sedentary". While in GF8, 20% of the subjects were classified as "Very Active", 70% as "Active" and 10% as "Sedentary" (Figure 1B).

Table 1. Characteristics of the sample and difference between the groups studied

	GM1 (n = 9)	GM8 (n = 12)
Variables	Mean (SD)	Mean (SD)
Age (years)	19,00 (1,00)	25,25 (4,03)
Body Mass (kg)	69,41 (9,17)	78,72 (11,50)
Height (m)	1,80 (0,06)	1,80 (0,07)
BMI (kg/m ²)	21,94 (1,94)	25,41 (4,09)*
Physical activity level	3,67 (0,50)	2,58 (1,08)*
	GF1 (n = 10)	GF8 (n = 10)
Variables	Mean (SD)	Mean (SD)
Age (years)	19,40 (1,58)	24,70 (4,16)
Body Mass (kg)	54,20 (7,63)	57,06 (6,59)
Height (m)	1,62 (0,08)	1,62 (0,06)
BMI (kg/m ²)	20,65 (2,8)	21,77 (2,7)
Physical activity level	2,50 (1,17)	2,90 (1,10)

BMI: Body Mass Index. SD: standard deviation. *: p <0.05. GF: Female group. GM: Male group.

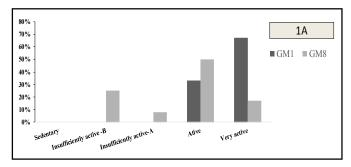


Figure 1A. Classification of the level of physical activity of the Male Group (MG1 and MG8)

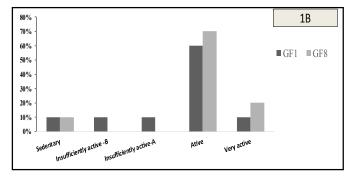


Figure 1B. Classification of the level of physical activity of the Female Group (FG1 and FG8)

DISCUSSION

In the present study, it is highlighted that the values of PAL and BMI were different between the MG1 and MG8 groups, where MG1 was classified with higher PAL and lower BMI. Between the FG1 and FG8 groups, there were no statistically significant differences for the PAL and BMI values. Comparison between MG1 and MG8 showed a statistically significant difference in PAL, with MG1 being more active. These findings contrast with a study conducted by Pires et al. (Pires et al., 2013), where did not find a difference between the PAL of nursing students from different semesters. In addition, the prevalence of physically active subjects found in the present study was greater than the prevalence found by other investigations that used the short version of IPAQ (Cruz et al., 2015; Mendes et al., 2016). Apparently, these results follow the pattern of a study that pointed out that the higher the level of schooling, the lower the levels of physical activity, even in physical education courses (Bara Filho et al., 2000). On the other hand, when considered the female groups, there is no difference between the freshmen and seniors. These results are in accordance with another paper that also used the short version of the IPAQ (Pires et al., 2013).

An interesting fact is that the prevalence of the sedentary lifestyle of the present study, among females, was below that observed in the National Household Sample Survey (PNAD) (Knuth et al., 2011) and the values found by a study done with university students (Martins et al., 2010). When considering the group as a whole, it was verified that the male and female groups had higher PAL than those presented by studies done with university students (Cruz et al., 2015; Martins et al., 2010; Mendes et al., 2016). This contrast can be explained by the specificity of the students of the evaluated course, who, in addition to performing the physical activity as part of the curriculum itself, still have information about the benefits of being physically active throughout life, which can be a determining the best results compared to other courses. In addition, the MG1 group presented higher PAL compared to MG8, and one of the factors that may explain this difference is the variation between the age groups of the groups. In this sense, Bauman et al. (2012) and Stochero and Ceni (2018) present the age as a factor inversely associated with PAL, that is, younger individuals seem to present higher PAL. The prevalence of overweight (overweight and obesity) was 11% and 67% for the MG1 and MG8, respectively. The low prevalence of overweight for MG1 was similar to that found by Silva (2011) and Cruz et al. (2015), however, the same trend was not observed for MG8, thus corroborating a metaanalysis study that points to the increase in body mass during the graduation period (Fedewa et al. 2014). In none of the FG1 and FG8 groups was the prevalence of overweight found. These values are below those found by a study by Silva with students from a university in the State of Santa Catarina and by Cruz et al., with students from the State of Sergipe. In this sense, one of the factors that may explain the higher values of BMI for the MG8 group is the low prevalence of physically active individuals, considering that regular practice of physical activity assists in the maintenance of body mass (World Health Organization 2010). Therefore, overweight in university students can be explained by both eating habits and excessive consumption of fast food, as well as by the imbalance of daily caloric balance, derived from low energy expenditure in physical activities (Habib et al., 2017). While the possible limitation of the study, it is verified the absence of students

from the other academic semesters, which would favor the visualization of a trend, which does not impair its internal validity of the study, given its specificity.

Conclusion

Based on the findings of this study, it was concluded that the male students had better results for PAL and BMI in relation to graduating. For females, there were no changes to the level of physical activity and nutritional status, according to the moment of the course. Thus, it is recommended that there be a follow-up of the behavior of variables such as PAL and overweight in university students, in order to maintain healthy habits during the graduation period.

REFERENCES

Alvarez BR, Pavan AL. Alturas e Comprimentos. In: Petroski EL. 2011. Antropometria: técnicas e padronizações. 5. ed. Várzea Paulista: Fontoura, 33-47 p.

Bara Filho, Maurício Gattás, Simone Biesek, Ana Paula Tavares Fernandes, and Claudio Gil Soares de Araújo. 2000. "Comparação Do Padrão de Atividade Física e Peso Corporal Pregressos e Atuais Entre Graduados e Mestres Em Educação Física.": 30–35.

Bauman, Adrian E. *et al.* 2012. "Correlates of Physical Activity: Why Are Some People Physically Active and Others Not?" *The Lancet* 380(9838): 258–71. http://dx.doi.org/10.1016/S0140-6736(12)60735-1.

Brasil. Ministério da Saúde. Secretaria de Vigilância em Saúde. Departamento de Vigilância de Doenças e Agravos não Transmissíveis e Promoção da Saúde. 2017. Vigitel Brasil 2016: vigilância de fatores de risco e proteção para doenças crônicas por inquérito telefônico: estimativas sobre frequência e distribuição sociodemográfica de fatores de risco e proteção para doenças crônicas nas capitais dos 26 estados brasileiros e no Distrito Federal em 2016. Brasília: Ministéro da Saúde, 160 p.

Carlucci, Edilaine Monique Souza *et al.* 2013. "Obesidade e Sedentarismo: Fatores de Risco Para Doença Cardiovascular." *Com. Ciências Saúde* 24(4): 375–84.

Carvalho, Carolina Abreu de *et al.* 2015. "Associação Entre Fatores de Risco Cardiovascular e Indicadores Antropométricos de Obesidade Em Universitários de São Luís, Maranhão, Brasil." *Ciência & Saúde Coletiva* 20(2): 479–90. http://www.scielo.br/scielo.php?script=sci_arttext &pid=S1413-81232015000200479&lng=pt&tlng=pt.

Cruz, Mário Augusto Ferreira *et al.* 2015. "Corpórea Em Acadêmicos De Medicina Da Universidade Tiradentes Em Aracaju-Se." *Caderno de Graduação-Ciências Biológicas e da Saúde-UNIT* 3(1): 101–12.

de Ensino Superior Da Cidade de Fortaleza, Brasil." *Revista Brasileira de Atividade Física & Saúde* 22(2): 137–46. https://periodicos.ufpel.edu.br/ojs2/index.php/RBAFS/article/view/9179.

De Onis, Mercedes *et al.* 2007. "Development of a WHO Growth Reference for School-Aged Children and Adolescents." *Bulletin of the World Health Organisation* 85(10): 812–19. http://www.ncbi.nlm.nih.gov/pubmed/18026621 (October

Fedewa, Michael V., Bhibha M. Das, Ellen M. Evans, and Rod K. Dishman. 2014. "Change in Weight and Adiposity in College Students: A Systematic Review and Meta-Analysis." American Journal of Preventive Medicine 47(5):

16, 2018).

- 641–52. http://dx.doi.org/10.1016/j.amepre.2014.07.035.
- Habib, Syed R. *et al.* 2017. "Relationship of Body Mass Index with Diet, Physical Activities, and Lifestyles of Dental Students." *Journal of Contemporary Dental Practice* 18(10): 899–904.
- Hallal, Pedro C. et al. 2014. "Ten-Year Trends in Total Physical Activity Practice in Brazilian Adults: 2002-2012." Journal of Physical Activity and Health 11(8): 1525–30. http://journals.humankinetics.com/doi/10.1123/jpah.2013-0031.
- Jung, Mary Elizabeth, Steven Russell Bray, and Kathleen Anne Martin Ginis. 2008. "Behavior Change and the Freshman 15: Tracking Physical Activity and Dietary Patterns in 1st-Year University Women." Journal of American College Health 56(5): 523–30.
- Katzmarzyk, Peter T, and Caitlin Mason. 2009. "The Physical Activity Transition." *Journal of Physical Activity and Health* 6(1): 269–80.
- Knuth, Goularte et al. 2011. "Prática de Atividade Física e Sedentarismo Em Brasileiros: Resultados Da Pesquisa Nacional Por Amostra de Domicílios (PNAD) 2008."
 Ciência & Saúde Coletiva 16(9): 3697–3705.
- Martins, Maria do Carmo de Carvalho e *et al.* 2010. "Pressão Arterial, Excesso de Peso e Nível de Atividade Física Em Estudantes de Universidade Pública." *Arquivos Brasileiros de Cardiologia* 95(2): 192–99. http://www.scielo.br/scielo.php?script=sci_arttext&pid=S0066-782X2010001200009&lng=pt&nrm=iso&tlng=en.
- Matsudo, Sandra *et al.* 2001. "Questionário Internacional de Atividade Física (IPAQ): Estudo de Validade e Reprodutibilidade No Brasil." *Atividade Física e Saúde* 6(2): 5–18.
- Mendes, Marianne Louise Marinho *et al.* 2016. "Hábitos Alimentares e Atividade Física de Universitários Da Área de Saúde Do Município de Petrolina-PE." *Tempus Actas de Saúde Coletiva* 10(2): 205–17.

- Nascimento, Tiago, Felipe Alves, and Evanice Souza. 2017. "Barreiras Percebidas Para a Prática de Atividade Física Em Universitários Da Área Da Saúde de Uma Instituição
- Petribu, Mariana de Moraes Vasconcelos, Poliana Coelho Cabral, and Ilma Kruze Grande de Arruda. 2009. "Estado Nutricional, Consumo Alimentar e Risco Cardiovascular: Um Estudo Em Universitários." *Rev. Nutr. Campinas* 22(6): 837–46.
- Pinheiro, Anelise Rízzolo de Oliveira, Sérgio Fernando Torres de Freitas, and Arlete Catarina Tittoni Corso. 2004. "Uma Abordagem Epidemiológica Da Obesidade." *Revista de Nutrição* 17(4): 523–33.
- Pires, Cláudia Geovana da Silva *et al.* 2013. "Prática de Atividade Física Entre Estudantes de Graduação Em Enfermagem." *Acta Paul Enferm* 26(5): 436–43.
- Silva, Diego Augusto Santos. 2011. "Nível de Atividade Física e Fatores Associados Em Acadêmicos de Educação Física de Uma Universidade Pública Do Nordeste Do Brasil." *Revista Brasileira de Atividade Física & Saúde* 16(3): 193–98.
- Stochero, N., da Silva Leal, G. V., Ceni, G. C., & Kirsten, V. R. 2018. "Atividade física e fatores associados em adolescentes do interior do Rio Grande do Sul". Saúde (Santa Maria), 44(1).
- Thomas, Jerry R, Jack K Nelson, and Stephen J Silverman. 2009. *Métodos de Pesquisa Em Atividade Física*. Artmed Editora.
- Wanderley, Emanuela Nogueira, and Vanessa Alves Ferreira. 2010. "Obesidade: Uma Perspectiva Plural." *Ciência & Saúde Coletiva* 15(1): 185–94.
- World Health Organization. 2000. Obesity: Preventing and Managing the Global Epidemic. World Health Organization.
- World Health Organization. 2010. Global Recommendations on Physical Activity for Health.
