


ISSN: 2230-9926

Available online at http://www.journalijdr.com



International Journal of Development Research Vol. 07, Issue, 10, pp.15941-15944, October, 2017



ORIGINAL RESEARCH ARTICLE

OPEN ACCESS

A STUDY TO ASSESS THE EFFECTIVENESS OF PLANNED TEACHING PROGRAMME ON PREVENTION OF CERVICAL CANCER AMONG ADULT WOMEN IN POONJERI VILLAGE

Divyabharathi, N., Raja, S., Dr. Lakshmi, L. and *Dr. Malathi, V.

Chettinad Hospitals and Research Institute, Rajiv Gandhi Salai, Kelambakkam, Kanchipuram District, Tamil Nadu, India

ARTICLE INFO

Article History:

Received 22nd July, 2017 Received in revised form 24th August, 2017 Accepted 17th September, 2017 Published online 10th October, 2017

Keywords:

Cervical cancer, Knowledge, Urban, Rural area.

ABSTRACT

Cervical cancer is the most common cause of death among women in developing countries despite the fact that cervical cancer is preventable. Cervical cancer ranks as the 1st most frequent cancer among women in India and the 1st most frequent cancer among women between 21 and 44 years of age. About 7.9% of women in the general population are estimated to harbor cervical HPV infection at a given time and 82.5% of invasive cervical cancers are attributed to HPVs. Hence researcher introduced self-instructional module to evaluate its effectiveness by using both urban and rural women, who followed different life style practices. To assess the pre and post intervention of knowledge, considered an evaluative approach by using quasi – experimental study one group pre and post test design. The study was conducted in Poonjeri is a rural area, which belongs to Thiruporur Block, Kanchipuram District. Sample size was 50 in the age group of 20 - 55 years. In pre test the mean score of knowledge level is 10.6 and the standard deviation is 11.46. In the post test the mean score of knowledge level is 15.92 and the standard deviation is 2.95 which shows education is highly significant in improving knowledge.

*Corresponding author

Copyright ©2017, Divyabharathi et al. This is an open access article distributed under the Creative Commons Attribution License, which permits unrestricted use, distribution, and reproduction in any medium, provided the original work is properly cited.

Citation: Divyabharathi, N., Raja, S., Dr. Lakshmi, L. and Dr. Malathi, V. 2017. "A Study to assess the effectiveness of planned teaching programme on prevention of cervical cancer among adult women in Poonjeri village", *International Journal of Development Research*, 7, (10), 15941-15944.

INTRODUCTION

Cervical cancer is the fifth most common cancer in humans, the second most common cancer in women worldwide and the most common cancer cause of death in the developing countries. Sexually transmitted human papilloma virus (HPV) infection is the most important risk factor for cervical intraepithelial neoplasia and invasive cervical cancer. The worldwide incidence of cervical cancer is approximately 510,000 new cases annually, with approximately 288,000 deaths worldwide. Estimates suggest that more than 80% of the sexually active women acquire genital HPV by 50 years of age. Hence, the advent of a vaccine against HPV has stirred much excitement as well as debate. Cancer cervix represents approximately 40 % of all cancer cases in women, stated by

(Rajeswari 2013) in her study in TATA Memorial Hospital, Mumbai. Cancer cervix is easily accessible for physical examination & amenable to early diagnosis. The cure rate is also high if they all treated at early stages of I & II. But unfortunately, the patients present themselves to medical facilities when the disease is far advanced & not amenable to treatment. This is the crux of the problem. Indian government has introduced a variety of a national health programs and screening camps in various states in order to fight against the rising numbers of incidence and mortality among women due to cervical cancer. In spite of all these measures the no of incidences are not coming down rather increasing hence the researcher felt that there is an eminent need to find out, the women, in selected community posses what level of understanding about this dreadful disease and how necessary it

is to provide information regarding cancer of cervix and its prevention to women. Hence researcher introduced self-instructional module to evaluate its effectiveness in improving the existing knowledge and bringing up the positive attitude towards it. The investigator has come across both urban and rural women, who followed different life style practices.

Objectives

 To assess and associate the pre and post intervention of knowledge on prevention of cervical cancer among the women with the selected demographic variables.

Hypothesis

 H1: There will be significant difference and association in the pre and post test knowledge and scores and their selected demographic variables.

Research approach is evaluative with quasi – experimental study one group pre and post test design. Setting for the study is Poonjeri a rural area, which belongs to Thiruporur Block, Kanchipuram District. The sample comprised of adult women in the age group of 20–55 years who have met the inclusion criteria. Sampling technique was purposive sampling.

DESCRIPTION OF THE INSTRUMENT

Section A: It consists of demographic data which includes age, number of children, occupation, religion, family income and education. SECTION B: It consisted of multiple choice questions which were prepared to assess the effectiveness on prevention of cervical cancer among adult women.

METHOD OF SCORING AND INTERPRETATION

Each correct answer carries one mark and wrong answer carries '0' mark. The maximum score is '50' and the minimum score is '0'. According to the scores obtained by the samples, it was categorized as follows by the investigators.

Sl.No	Type of knowledge	Score
1.	Adequate knowledge	76% and above
2.	Moderately adequate knowledge	51% to 75%
3.	Inadequate knowledge	Less than 50%

Content validity is obtained from experts in the field of medical and nursing. Test retest was carried out with 15 days interval on the same subject to check the reliability of the tool which shows chronbac's alpha is more 0.6 which depict the tools with high reliability. Data collection is by each adult women was interviewed separately. It took 30 to 50 minutes to collect data for each sample.

The research proposal was approved by the Institutional Human Ethics Committee of the Chettinad Academy of research and Education prior to the study. The data were analyzed using descriptive statistics like frequency, percentage mean at standard deviation and inferential statistics like Chisquare test and student't' test. The significant findings were expressed in the form of tables and figures. Data analyzed, classified and tabulated on the basis of the objectives of the study.

RESULTS

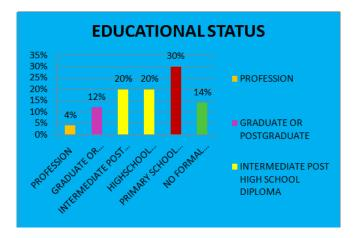


Figure 4.1. Distribution of adult women according to educational status

Figure 4.1: Represent of adult women is educated to primary school certificate.

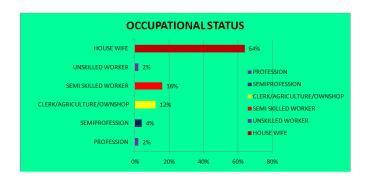


Figure 2. Distribution of adult women according to occupational status

Figure-4.2: Represent the adult women are house wife.

• Majority (62%) of adult women are in the age group of 20-30 years, Higher proportions (86%) of adult women are married in the age group of 21 - 25 years, Majority (54%) of adult women are first child birth of 21-25 years, Majority (30%) of adult women or educated up to primary school certificate, Majority (64%) of adult women are house wife, Majority (92%) of adult women are belongs to nuclear family, Majority (84%) of adult women are heard about cancer cervix, Majority (70%) of adult women are not having previous knowledge regarding risk factors of cervical cancer, Higher proportion (50%) of the women having inadequate knowledge and 10% women having adequate knowledge.

Table 1. Distribution of adult women according to age in years

S.No	Demographic variables	Frequency	Percentage (%)
1	Age in Years		
A]	20-30 Years	31	62%
BĪ	31-40 Years	18	36%
C]	41-50 Years	1	2%
D]	51-55 Years	0	0%

Table-4.1: Represent of adult women is in the age group of 20-30 years.

Table 2. Distribution of adult women according to cervical cancer knowledge

S.No	Knowledge	Frequency	Percentage (%)
1	Inadequate	6	12%
2	Moderately adequate	13	26%
3	Adequate	31	62%

Table-4.6: In post test shows that majority (62%) of adult women having adequate knowledge.

Table 3. Mean and Standard deviation on prevention of pre test knowledge level of among cervical cancer

S.No	Level of knowledge	Frequency	Mean	Standard Deviation
1	Adequate	10		
2	Moderately dequate	15	10.6	11.46
3	Inadequate	25		

Table-4.8: In pre test that the mean score of knowledge level of adult women in the age group of 20-55yrs is 10.6 and the standard deviation is 11.46.

Table IV. Mean and Standard deviation on prevention of post test knowledge level of among cervical cancer

S.No	Level of knowledge	Frequency	Mean	Standard Deviation
1	Adequate	31		
2	Moderately adequate	13		
3	Inadequate	6	15.92	2.95

Table 4.9: In post test that the mean score of knowledge level of adult women in the age group of 20-55yrs is 15.92 and the standard deviation is 2.95.

Section III: To assess the effectiveness of planned teaching programme on prevention of cervical cancer.

S.no	Level of knowledge	Mean	Standard Deviation	df	T-test	X2
1.	Pre test	10.6	11.46	49	13.054	0.05
2.	Post test	15.92	2.95			

Calculated' value is 13.054 in the 49 degree of freedom. 0.05 level of significance the table value of t' is 2.000. So that the research reject the null hypothesis and accepted the research hypothesis. The planned teaching programme was effective.

Conclusion

The study aimed to assess the effectiveness on prevention of cervical cancer among adult women. The results show that there is no significant association between prevention of cervical cancer among adult women between the age group of 20-55 years with selected demographic variables. Therefore, investigators concluded that the assessment of effectiveness regarding prevention of cervical cancer among adult women in Poonjeri village is inadequate.

"One aspect of freedom is for people to be free from disease"

The nurses should take up key role in educating the people regarding the prevention of cervical cancer which could be decrease the morbidity and mortality rate and cost for their disease management.

N=50

REFERENCES

Books

Basavanthappa, B.T. 2007. "TEXT BOOK OF MEDICAL SURGICAL" published NURS by jay brother, 2007, page number:762

Basavanthappa, B.T. "Text book of midwifery and reprodective health nursing" publishedby Japee brothers, first edition, Page number 731.

Barbarabk and Timby, "text nancy book of eintroductiory". smith "medical surgical nursing" Published by WoltersKuluwer, Page Number: 1036-1037.

Dutta, D.C. "text book of gynaecology "Published by new central book agency fifth edition page number-563,560,327.

Gary Cunningham, F. and Kenneth J. Leveno"Text Book of Obstetricstwenty" second edition page number: 960.

Joyce M.Block Jane Hokanson"TEXT BOOK OF MEDICAL SURGI" Published by Elsev seventh edition page number:

Lewis, Heitkemper, Dirksem, Obrien, Bucher "Text book of medical nursing" Published by Elsevier seventh edition page number: 1400=1401.

Lemone, Burke "Text book of medical surgical publishedbyNU Dorling Kindersley, Fourth edition, Page number: 1813-1850.

Brunner & Siddhartha's, "Text book of Medical and surgical nursing "8th edition, Lippincott publications, page no. 2444-2446.

Roktin, I.D. Acomparision review of key epidemiological studies in cervical cancer, page no.1353-67.

JOURNALS

A study to assess the effectiveness of planned teaching programme on prevention of water borne disease among the mothers of under five children. Safina Khatoon¹, Vithya.R, (B.Sc, N) ¹, Dr. Prof. L. Lakshmi (M.Sc, N., Ph.D)² and Dr. Prof. Malathi.V (M.Sc (N).,Ph.D)² Int. j. of adv. Research. 4(10), 2234-2241.

Basu, P., Sankaranarayanan, R., Mendel, R., Roy, C., Das, P., Choudhury, D., et al. 2003. Visual Inspection with acetic and cytology in the early detection of cervical neoplasia In Kolkata, India. *International Journal of Gyneclogical Cancer*, 13 (5): 623-632

Coker, A.L., Hopenhayn, C., DeSimone, C.P., Bush, H.M. and Crawford, L. 2009. Violence against Women raise risk of cervical cancer. *Journal of Womens Health*, 18 (8)1179-1185

Cuzick, J., Clavel, C., Petri, K.U., Meijer, C.J.L.M., Hoyer, H., Ratnam, S., et al. 2006. Overview of The European and North American studies on HPV testing in primary cervical cancer screening. *International Journal of Cancer*, 119(5):1095-1101.

De Vuyst, H., Clifford, G.M., Nascimento, M.C., Madeleine, M.M. and Frances chi, S. 2009. Prevalence and type distribution of human papillomavirus in carcinoma and Intraepithelial neoplasia of the vulva, vagina and anus: A meta-analysis. *International Journal of Cancer*, 124 (7): 1626-1636.

- Galloway, C.E. 1934. Schillers rest for early squamous-cell carcinoma of the cervix. *The American Journal of Surgery*, 26(2):281-282.
- Laga, M., Ice ogle, J.P., Marsella, R., Monika, A.T., Nzila, N., Ryder, R.W., et al. 1992. Genital papillomavirus infection. *International Journal of Cancer*, 50(1):45-48.
- Li, N., Frances chi, S., Howell-Jones, R., Snijders, P.J.F. and Clifford, G.M. 2010. Human Papillomavirus type distribution in 30,843 invasive cervical cancers worldwide: Variation by geographical region, histological type and year of publication. *International Journal of Cancer*.
- Murillo, R., Luna, J., Gamboa, O., Osorio, E., Bonilla, J. and Cendales, R. 2010. Cervical cancer screening with nakedeye visual inspection in Colombia. *International Journal of Gynecology & Obstetrics*, (3): 230-235.
- Nandakumar, A., Gupta, P.C., Gangadharan, P., Visweswara, RN. and Parkin, D.M. 2005. Geographic pathology revisited: development of an atlas of cancer in India. *International Journal of Cancer*, 116(5):740-754.

- National cancer Registry programme and World Health Organization, Atlas of cancer in india.
- Sankaranarayanan, R., Wesley, R., Thara, S., Dhakad, N., Chansralekha, B., Sebastian, P., et al. 2003. Test characteristics of visual infection with 4% acetic (VIA) and Lugols Iodine (VILI) in cervical cancer screening in Kerala, India. *International Journal of Cancer*, 106 (3):404-408.
- Vizcaino, A.P., Moreno, V., Bosch, F.X., Munoz, Barros-Dios X.M., Bores, J., et al. 2000. *International Ternds In Incidence Of Cervical Cancer:* 86 (3): 429-435.
- Vizcaino, A.P., Moreno, V., Bosch, F.X., Munoz, N. and Barros-Dios, X.M. and Parking, D.M. 1998. International trends in the incidence of cervical cancer: I. adenocarcinoma and Adenosquamous cell carcinomas. *International Journal of Cancer*, 75(4):536.
